AGERATUM JJ





PRODUCT



The **Ageratum**, also known as "floss-flower" for its dental floss-like petals, has small flowers resembling fluffy pompons.

The flowers are produced in dense clusters in purple color, adding a touch of freshness and vitality to any floral arrangement. Its delicate and abundant flowers stand out for their durability.

- •• Annual. From planting to harvest: 13 weeks. Harvesting spam: 4 weeks
- Plant material: cuttings
- •• It stands out for its unique variety in the world of cut flowers.
- •• Its purple colors possess a singular and distinctive texture.





- Native range: México to América central. It grows primarily in the subtropical biome.
- Family: Asteraceae. Optimum growing temperature. 18°C
- Soil pH: 5,5 6,2. Well drained.
- Planting density: 28 pl/m2
- Productivity: 3,5 stems/plant

•• Planting: keep the plants well moistened. Use overhead irrigation at least for one week after planting



•• Pinch at two pair of leaves one week after planting.





Three weeks after planting




Four weeks after planting

•• Deshoot: start 5 weeks after planting when the first lateral shoots have grown enough to be removed. Take out the laterals as the stem grows. Only let the apical inflorescence. (Do it 4 – 5 timer per cycle)





•• Fertilization: use a well-balanced formula. Avoid excess on Nitrogen.



- •• Harvest when most of the flowers are opened. Remove the leaves of the stem at time of harvest
- •• Hydrate in chrysal optigyp: 25 gr/liter + OVB: 2cc/liter x 12 hours







California Grown



AGERATUM JJ

MARKETING SUPPORT

Technical

sheet

AGERATUM

AGERATUM JJ

Ageratum houstonianum



The Ageratum, also known as "floss-flower" for its dental floss-like petals, has small flowers resembling fluffy pompons. The flowers are produced in dense clusters in purple color, adding a touch of freshness and vitality to any floral arrangement. Its delicate and abundant flowers stand out for their durability.

- •• It stands out for its unique variety in the world of cut flowers.
- •• Its purple colors possess a singular and distinctive texture.
- •• Furthermore, they are ideal for traveling due to their resistance and durability.











TECHNICAL SHEET

PRODUCT TYPE

CUTTINGS

CROP TIME

Annual

From planting to harvest: 13 weeks. Harvesting spam: 4 weeks

PLANTING DENSITY

28 plants m² net

PRE-PLANTING

Soil: Well drained Netting: 2 levels

pH: 5.5 - 6.2

Pinch 1 week after planting and leave 2 pairs of leaves on the plant.

DESHOOT

Start 5 weeks after planting when the first lateral shoots have developed. Remove the laterals as the stem grows. Only let the apical inflorescence.

FERTILIZATION

A general fertilization formula can be the following:

N: 80 ppm, P: 50 ppm, K: 100 ppm, Ca: 100 ppm, Mg: 40 ppm, S: 50 ppm, Fe: 2 ppm, Mn: 2.5 ppm, Cu,: 0.2 ppm, Zn: 0.2 ppm, B: 0.2 ppm.

HARVEST

Peel the stems at harvest time. It should be cut when 90% of the flower heads are open.

POST-HARVEST

Hydrate in Chrysal Optigyp 25 gr per liter + OVB (2 cm3/Lt) for 12 hours.

PESTS & DISEASES

Thrips

· Whitefly





Promotion - Sales Sheet



Ageratum JJ

The Ageratum JJ is a distinctive filler flower featuring small, fluffy blooms in shades of purple. Its depth, texture, and volume enhance any arrangements and bouquets. The dainty appearance and complementary nature of Ageratum JJ make it a perfect addition to a variety of floral compositions.

- All top fuzzy flower
- •• Does not produce pollen
- Stems with consistent and uniform structure



BALLSB

Promotion - Trade Activities







IFPA BREEDERS SHOWCASE CA 2024



WWFSA SHOW MIAMI 2024









SAF ANNUAL CONV. MIAMI 2024

Promotion - Trade Activities









ALBERSTON'S SHOW BOISE 2024

HEB SHOW TEXAS 2024





Promotion

SOCIAL MEDIA

ballsbcutflowers ~ •



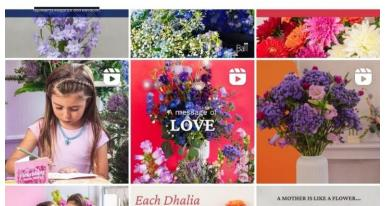


















6503 publicaciones

30,9 mil seguidores

7476 seguidos

jetfreshflowers • Siguiendo

If you heard our podcast episode with Carmen of @ballsbcutflowers, you

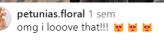
Audio original

jetfreshflowers 1 sem

Jet Fresh Flower Distributors

(3) jetfreshflowers





1 Me gusta Responder Ver traducción



beckydiaz99 1 sem Most incredible ageratum I've ever seen 🤗

1 Me gusta Responder Ver traducción



flowerdude 1 sem Stunning! I haven't seen it in the

1 Me gusta Responder Ver traducción

Ver las 1 respuestas

wildflowermd1 1 sem

Oh yessssss I would so franks-redhot put that on everything 🐸





Responder Ver traducción



1 Me gusta Responder Ver traducción



2 Me gusta Responder



Color the the world.